

# Q1 CY 2025 BRIEFING

for

## **WEALTH & EQUITY REPORT**

**MULTI-ASSET GLOBAL & INDIA EQUITY** 

# Presented by:

# Falconstar Wealth (India) Pvt. Ltd.

Phone: (M) +971-55-8796-185

(M) + 91-9023661660

Email: 'wealth@falconstarinvestments.com'

Website: 'www.falconstarinvestments.com'

INVESTMENT LEADERSHIP THROUGH INSIGHT & FORESIGHT



## WHITE LIST – MUTUAL FUNDS (DEBT)

Sr. No.	Scheme Name	Fund Category	Fund Manager	Expense Ratio	AUM	Rating	3 M	1 Y	3 Y	5 Y	YTM	Avg Maturity (yrs)	Avg Credit Rating	Holding %
1	HDFC Liquid Fund	Liquid	Anupam Joshi	0.2	70,413	**	1.83%	7.37%	6.77%	5.45%	7.17	0.11	AAA	A1+ - 109.03% , SOV9.03
2	HDFC Corporate Bond Fund	Corporate Bond	Anupam Joshi	0.61	32,191	****	2.32%	8.63%	6.83%	6.81%	7.5	3.8	AAA	AAA - 96.65% , SOV - 3.35
3	ICICI Prudential Ultra Short Term Fund	Short Duration	Manish Banthia	0.39	13,589	*	1.95%	7.81%	7.07%	6.45%	7.73	0.44	AAA	AAA - 91.83% , SOV - 8.17
4	ICICI Pru Credit Risk Fund	Credit Risk	Manish Banthia	1.41	6,187	***	2.15%	8.26%	7.14%	7.32%	8.71	1.98	AA	AA - 84.81% , SOV - 15.19
5	SBI Dynamic Bond Fund	Dynamic Bond Fund	Tejas Soman	1.39	3,324	***	2.41%	8.18%	7.34%	6.17%	7.29	8.4	AA+	AA- 97.36, SOV - 2.64
6	HDFC Credit Risk Debt Fund	Credit Risk	Shobhit Mehrotra	1.59	7,230	**	2.48%	6.90%	3.43%	5.89%	8.55	2.33	AA+	AA - 88.76% , SOV - 11.24

## WHITE LIST – MUTUAL FUNDS (GOLD)

Sr. No.	Scheme Name	Fund Category	Fund Manager	AUM	Rating	3-M	1-Y	3-Y	5-Y	Alpha	Treynor Ratio	Sharpe Ratio	Beta
1	HDFC Gold Fund	Gold	Arun Agarwal	3,303	Unrated	18.63%	30.78%	19.38%	14.45%	5	0.17	0.98	0.61



## WHITE LIST – BONDS & NCDs

SR. No.	INSTRUMENTS	MATURITY	PUT / CALL	INT. PAYMENT DATE	PRICE PER 100	YTC	YTM	QUANTUM	RATINGS
1	8.25% BANK OF BARODA PERPETUAL	17-Jul-2025 (C)	NA	Annually	10 Lacs	4.79%	NA	10 Lacs Only	AA+ By IND,AA+ By CRISIL
7	7.55% POWER FINANCE CORPORATION LIMITED 01/AUG/2038	01-Aug-2038 (M)	NA	Annually	1 Thousand	NA	6.89%	7 Lacs Only	AAA By CRISIL,AAA By ICRA.AAA By CARE
3	6.85% INDIAN RAILWAY FINANCE CORPORATION LIMITED 29/OCT/2040	29-Oct-2040 (M)	NA	Annually	10 Lacs	NA	6.89%	10 Lacs Only	AAA By CRISIL,AAA By ICRA,AAA By CARE
4	8.25% MUTHOOT FINANCE LIMITED 25/JAN/2029	25-Jan-2029 (M)	NA	Monthly	1 Thousand	NA	8.32%	5 Lacs Multiple (Limited	AA+ By ICRA
5	9.9% MUTHOOT CAPITAL SERVICES LIMITED 29/OCT/2026	29-Oct-2026 (M)	NA	Monthly	10 Thousand	NA	9.65%	5 Lacs Multiple (Limited Quantum)	A+ By CRISIL
6	10% MUTHOOT CAPITAL SERVICES LIMITED 28/JAN/2027	28-Jan-2027 (M)	NA	Monthly	.0 Thousand	NA	10.04%	5 Lacs Multiple (Limited Quantum)	A+ By CRISIL
7	7.44% TATA CAPITAL LIMITED 24/NOV/2031	24-Nov-2031 (M)	NA	Annually	1 Crore	NA	7.75%	1 Cr Multiple	AAA By ICRA,AAA By CRISIL
- X	7.5% TATA CAPITAL HOUSING FINANCE LIMITED 16/FFB/2032	16-Feb-2032 (M)	NA	Annually	10 Lacs	NA	7.31%	10 Lacs Multiple	AAA By CRISIL,AAA By ICRA
9	8.1% L & T FINANCE LIMITED 28/JUN/2030	28-Jun-2030 (M)	NA	Annually	10 Lacs	NA	7.39%	10 Lacs Multiple	AAA By IND,AAA By CRISIL
10	Credila Financial Services Private Ltd	17-Jun-25	NA	17th June Annually	10 Lacs	NA	8.90%		AA-
11	Indian Oil Corporation Ltd		NA	6th Jan Annually	1 Lacs	NA	7.36		AAA
12	Mahindra & Mahindra Financial Services Ltd		NA	NA	1 Thousand	NA	8.05		AAA

3



## WHITE LIST – FIXED DEPOSITS



	Annual rate of interest valid for deposits up to Rs.3 crore (w.e.f April 10,2025)									
Tenure in Months	Cumulative	Non-Cumulative								
renure in Months	Cumulative	Monthly	Quarterly	Half Yearly	Annual					
12 14	7.65%	7.39%	7.44%	7.51%	7.65%					
>15 23	7.75%	7.49%	7.53%	7.61%	7.75%					
24-35	7.95%	7.67%	7.72%	7.80%	7.95%					
36-60	8.10%	7.81%	7.87%	7.94%	8.10%					
42 (Special Tenor)	8.40%	8.09%	8.15%	8.23%	8.40%					

Minimum Amount (₹) 15,000

Upto 0.40% p.a. extra interest offered for senior citizens



		Applicable from 1st April, 2025						
REGULAR DEPOSITS (Fixed & Variable Rates)Deposits upto ₹2 crore (p.a.)								
Period	Annual Income Plan	**Senior Citizen Rates (per annum)						
1 year to < 15 months	6.60%	7.10%						
15 months to < 18 months	7.10%	7.60%						
18 months to < 21 months	7.25%	7.75%						
21 months to < 35 Months	7.00%	7.50%						
35 Months	7.00%	7.50%						
36 months 1 day < 55 months	7.00%	7.50%						
55 months	7.00%	7.50%						
55 months 1 day - 10 years	7.00%	7.50%						



## WHITE LIST – MUTUAL FUNDS (ACTIVE FUNDS)

Sr. No.	Scheme Name	Fund Category	Fund Manager	AUM	Rating	3-M	1-Y	3-Y	5-Y	Alpha	Treynor Ratio	Sharpe Ratio	Beta
1	HDFC Mid-Cap Opportunities Fund	Mid Cap	Chirag Setalvad	67,579	****	-10.08%	7.73%	23.20%	34.94%	4.33	0.18	1.06	0.87
2	HDFC Flexi cap Fund	Flexi Cap	Roshi Jain	64,124	****	-2.07%	12.83%	21.01%	32.83%	8.13	0.17	1.16	0.81
3	SBI Small Cap Fund	Small Cap	R. Srinivasan	28,453	**	-12.78%	3.14%	14.63%	31.06%	4.07	0.11	0.61	0.73
4	HDFC Balanced Advantage Fund	Hybrid	Gopal Agrawal	90,375	****	-2.68%	7.02%	18.88%	27.22%	7.66	0.09	1.2	1.23
5	HDFC Multi Cap Fund	Multi Cap	Gopal Agarwal	14,651	***	-9.90%	4.16%	19.19%	-	4.08	0.13	0.88	0.95

## WHITE LIST – MUTUAL FUNDS (PASSIVE FUNDS)

Sr. No.	Scheme Name	Fund Category	Fund Manager	AUM	Rating	3-M	1-Y	3-Y	5-Y	Alpha	Treynor Ratio	Sharpe Ratio	Beta
1	HDFC Index Fund Nifty 50 Plan	Index	Arun Agarwal	17,598	***	-2.29%	3.92%	10.26%	23.72%	-0.41	0.04	0.34	0.99
2	HDFC NIFTY Next 50 Index Fund	Index	Arun Agarwal	1,563	Unrated	-8.60%	0.71%	13.96%	1	-0.96	0.08	0.47	0.99
1 3	Motilal Oswal Nifty 500 Momentum 50 Index Fund	Index	Swapnil P Mayekar	477	Unrated	-18.56%							
4	ICICI Pru Value Discovery Fund	Value Fund	Sankaran Naren	46,114	***	-0.69%	10.05%	19.38%	33.64%	6.54	0.15	1.06	0.75
5	Motilal Oswal Nasdaq 100 FOF	Global	Ashish Agarwal	5,529	Unrated	-15.33%	18.76%	17.09%	24.97%	9.3	0.2	0.5	0.58

Dt: ~31st March,2025



# **HDFC CHILDREN'S GIFT FUND**





# **EQUITY LINKED SAVING SCHEME (ELSS)**

Sr. No.	Scheme Name	Fund Category	Fund Manager	AUM	Rating	3-M	1-Y	3-Y	5-Y
1	HDFC ELSS Tax Saver Fund	ELSS	Roshi Jain	15,945	****	-7.13%	22.27%	22.31%	20.68%
2	PPFAS ELSS Tax Saver Fund	ELSS	Raunak Onkar	4,385	***	-4.66%	20.42%	17.85%	22.91%

Dt: ~31st March, 2025

# **PUBLIC PROVIDENT FUND (PPF)**

Tenure	15 years (Can be renewed in blocks of 5 years)
Interest rate	7.10%
Investment Amount	Minimum Rs.500, Maximum Rs.1.5 lakh p.a.
Maturity Amount	Depends on the investment tenure

Dt: ~31st March2025



# **LIFE INSURANCE**







## **HEALTH INSURANCE**







## PRINCIPAL PROTECTED STRUCTURED NOTES

Auto call Trigger - Large cap Income						
Tenor	24 Months					
Underlying	Tesla, MSFT, AAPL					
Coupon	12%					
Auto call Trigger	125%					
Redemption Amount	100%					

Growth Participation - Technology						
Tenor	24 Months					
Underlying	MSFT, AAPL, FB					
Cap Guarantee	75%					
Upside Participation	200%					
Strike Price	87.50%					

Growth Participation - Healthcare						
Tenor	24 Months					
Underlying	Merc, Novartis, Abbvie					
Cap Guarantee	90%					
Upside Participation	200%					
Strike Price	95%					

Real Estate Linked				
Tenor	24 Months			
Underlying	Vangaurd Real,Simon Property			
Barrier	80%			
Upside Participation	180%			
Minimum Redemption	200%			



iShares U.S. Real Estate ETF



**Vanguard Real Estate ETF** 



## PRINCIPAL PROTECTED STRUCTURED NOTES

# S&P 500 INDEX

UNLIMITED GROWTH WITH DOWNSIDE PROTECTION



S&P 500 INDEX PRINCIPAL PROTECTED NOTES'

KEY ADVANTAGES

# Morgan Stanley

(Sample)

# 3 Year USD Worst of Phoenix Autocall Notes:

General Electric Company, Tesla Inc, Alphabet Inc and Moderna Inc.



Kotak NASDAQ 100 Fund of Fund



PGIM India Global Select Real Estate Securities FOF



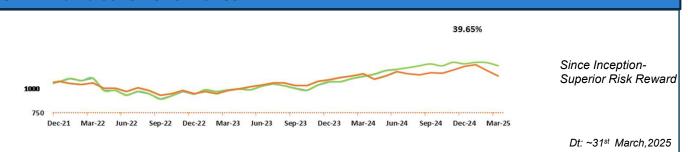
## **GLOBAL EQUITY ABSOLUTE RETURN (GEAR)**

## **Investment Thesis**

- ✓ GEAR is a geography agnostic, multi-asset portfolio which invests predominantly in global equity. It is focused on capturing global market investment opportunities in companies with undisputed leadership and attractive financial metrics at price points of downturn distress.
- ✓ GEAR is 30-35 holdings portfolio which follows a holistic process of stock screening using quantitative financial metrics combined with individual stock picking using fundamental analysis and timing using technical indicators.
- ✓ GEAR is an ideal 10+ years horizon wealth creation portfolio of companies which are in "good to great" "mid-to-mega" trajectory with 25 X 25 potential accumulated using technical, fundamental & quantitative methods.
- ✓ GEAR opportunistically buys Alternatives through ETFs and REITs to diversify across geographies, currencies and countries based on new world order opportunities.

# Market Cap Multi-cap Benchmark Global Index Sector Agnostic Region Global Cash/Others 10.79%

	_			
にヒヘロ	Cumul	2111/0	ロヘ叶へ	rmanco
GLAN	Guilla	alive	ГСПО	rmance



valuations		index
Beta	0.75	-
Std Dev	4.06	4.64
Alpha	0.00	-
Sharpe	0.36	0.45
Max Drawdown	20.53	25.52

**GEAR** 

Risk &

XIRR

P/E

**EPS** 

ROE %

Growth %

<b>GEAR</b>	<b>Sector Al</b>	location
-------------	------------------	----------



Source: Interactive Brokers, Bloomberg, Reuters, Finviz.com, Nasdaq.com, S&P, Morningstar, Global Index VT

8.38

12%

14.18

15.60%

20

17

17.5

Dt: ~31st March, 2025

Global

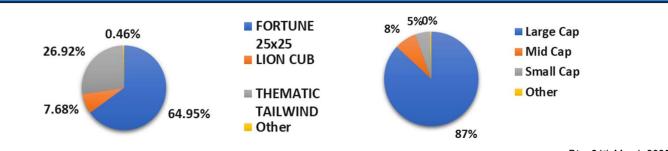


## INDIA EQUITY - GROWTH AT A REASONABLE PRICE (GARP)

#### **Investment Thesis**

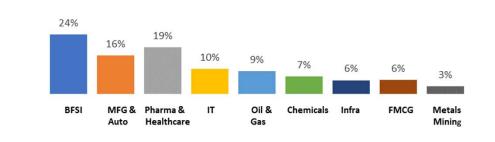
- ✓ From the lens of an International Investor, India is an emerging market with attractive demographics (educated, young, consuming population with infrastructure deficit) and GDP growth potential of 8-10% for the next 2 decades. There are several factors which prevent India from realizing its full-potential, nonetheless there are 40-50 consumer facing companies in India which reap rich dividends of having the right product for the right market at the right price, thus have a predictable secular growth rate of 20% for 10 years to come.
- ✓ GARP focuses on a 50 stock portfolio, which have been accumulated at a distress pricing. GARP is an ideal retirement oriented portfolio holding on high-quality, growth oriented companies bought at a reasonable price by taking advantage of market downturns. GARP endeavors to identify companies which are in good to great trajectory with 25 bagger potential over 25 years horizon using technical, fundamental & quantitative methods.

## GARP Portfolio Allocation



Dt: ~31st March, 2025

## **GARP Sector Allocation**



Dt: ~31st March, 2025

{GARP} Portfolio			
No of Stocks	~ 62		
Market Cap:	Multi- Cap		
Benchmark:	Nifty 500		
Sector:	Agnostic		
Region:	India		
Cash / Other:	0%		

Risk & Return	GARP	NIFTY 500
Beta	0.87	1.00
Std Dev	29.04	13.87
Alpha	-5.20	ı
Sharpe	-0.08	-
XIRR	10.04%	15.7%

Value	GARP	NIFTY 500
P/E	33.26	23.6
Avg 3yr ROE	20%	-
EPS Growth	12.5%	14.4%

Source: NSE, Bloomberg, Reuters, Screener.in, as of 30th September 2024



## **UAE EQUITY INVESTMENTS**



## (An Undiscovered Asset Class)

There is nothing more powerful than an Idea whose time has come

## **Economic & Market Snapshot:**

- ✓ GDP of AED 415 Bn (~ USD 115 Bn) with per capita GDP of ~\$50K
- ✓ Population of 10 MM with projected Real GDP growth rates of 3.5% for 2023
- ✓ Surplus Economy with Zero Govt Debt & Sovereign Wealth Funds (SWF) assets
- ✓ Market Cap to GDP ratio at 130% reflecting a fairly mature and inclusive economy market co-relation

## **Stock Opportunities in Focus:**

Sr No.	Stock Name	Price	P/E	P/B	Div %	Investment Thesis
1	Emaar	12.450	8.1	1.3	8.1%	Largest Real Estate Developer in DXB with 70% SoM
2	ADNOC Distribution	3.27	17.2	13.6	6.3%	Largest Gas Station Distribution Co in UAE
3	ADNIC	6.180	8.5	1.1	7.3%	Largest Insurance Player in UAE
4	DEWA	2.58	17.8	1.4	4.8%	Monopoly Dubai Electricity and Water Supplier
5	FAB	13.80	9.3	1.2	5.5%	Largest Banking & FinServ Co in UAE

United Arab Emirates (U.A.E) confederation of 7 Emirates - Abu Dhabi, Dubai, Sharjah, Ajman, RAK, UAQ



## **CONTACT US:**

'wealth@falconstarinvestments.com' India: +91-90236-61660

'www.falconstarinvestments.com'

Date: 31st March,2025 Overseas: +971-55-8796-185

## **THANK YOU**

#### DISCLAIMER

This presentation has been prepared solely for discussion purposes and does not constitute an offer, an invitation or a recommendation to enter into any transaction and does not constitute investment advice. Terms and conditions herein are indicative and subject to change and / or negotiation between us. These materials do not constitute an offer for sale of securities anywhere in the world or a solicitation of any such offer. Full details of the final terms and conditions of these instruments will be contained in a prospectus or other offering document. This presentation and the information contained herein may only be distributed and published in jurisdictions in which such distribution and publication is permitted. You may not distribute this document, in whole or part, without our prior, express written permission.

Further, any projections of potential risk or return are illustrative and should not be taken as limitations of the maximum possible gain or loss. The information contained herein is not intended to be an exhaustive discussion of the strategies or concepts mentioned herein or tax or legal advice. Opinions expressed herein are not intended to be a forecast of future events, a guarantee of future events or investment advice, and are subject to change based on market and other conditions. In any case, past performance is not a guarantee of future results, and future events may not meet our expectations due to variety of economic, market and other factors.

Falconstar Investments provides services to Professional Clients only. Therefore, all communications are targeted at Professional Clients only. Persons other than Professional Clients, such as Retail Clients must consult their Financial Advisor & not act upon or rely upon the content of this communication.