

Q2 CY 2024 BRIEFING

for

INVESTMENT & EQUITY RESEARCH

MULTI-ASSET GLOBAL & INDIA EQUITY

Presented by:

Falconstar Wealth (India) Pvt. Ltd.

Phone: (M) +971-55-8796-185

(M) + 91-9023661660

Email: 'wealth@falconstarinvestments.com'

Website: 'www.falconstarinvestments.com'

INVESTMENT LEADERSHIP THROUGH INSIGHT & FORESIGHT



WHITE LIST – MUTUAL FUNDS (DEBT)

Sr. No.	Scheme Name	Fund Category	Fund Manager	AUM	Rating	3 M	1 Y	3 Y	5 Y	YTM	Avg Maturity (yrs)	Avg Credit Rating	Holding %
1	HDFC Liquid Fund	Liquid	Anupam Joshi	56,818	***	1.87%	7.31%	5.78%	5.22%	7.31	0.09	AAA	A1+ - 71.99 , SOV - 25.79
2	HDFC Corporate Bond Fund	Corporate Bond	Anupam Joshi	28,959	***	2.08%	7.79%	5.95%	7.29%	7.69	3.52	AAA	AAA - 82.92 , SOV - 14.74
3	ICICI Prudential Ultra Short Term Fund	Short Duration	Manish Banthia	12,497	**	1.99%	7.58%	6.20%	6.54%	7.72	0.43	AAA	AAA - 52.68 , SOV - 40.31
4	ICICI Pru Credit Risk Fund	Credit Risk	Manish Banthia	6,912	****	1.89%	8.51%	7.08%	8.24%	8.86	2.33	AA	AA-48.01 , SOV -11.42, AAA-10.67
5	HDFC Credit Risk Debt Fund	Credit Risk	Shobhit Mehrotra	7,980	**	1.80%	7.76%	6.46%	7.96%	8.57	2.22	AA	AAA- 79.74 SOV- 9.69

WHITE LIST – MUTUAL FUNDS (GOLD)

Sr. No.	Scheme Name	Fund Category	Fund Manager	AUM	Rating	3-M	1-Y	3-Y	5-Y	Alpha	Treynor Ratio	Sharpe Ratio	Beta
1	HDFC Gold Fund	Gold	Arun Agarwal	2,041	Unrated	7.76%	21.36%	13.98%	15.34%	4.86	0.09	0.54	0.6



WHITE LIST – BONDS & NCDs

SR. No.	INSTRUMENTS	MATURITY	PUT/CALL	INT. PAYMENT DATE	PRICE PER 100	YTC	YTM	QUANTUM	RATINGS
1	7.6% Tata Capital Limited 17/SEP/2030	17-Sept-30 (M)	NA	Annually	10 Lacs	NA	8.10%	10 Lacs Only	AAA By CRISIL,AAA By CARE
2	Bajaj Finance Ltd	21-Jul-26	NA	21st July Annually	10 Lacs	NA	8.20%	10 Lac multiples	AAA
3	Power Finance Corporation Ltd	25-Sep-24	NA	25th March Annually	10 La cs	NA	8.00%	10 Lacs Only	AAA
4	9.1% POWER FINANCE CORPORATION LIMITED 23/MAR/2029	23-Mar-2029 (M)	NA	Annually	10 Lacs	NA	7.44%	10 Lacs Multiple	AAA By CRISIL,AAA By ICRA,AAA By CARE
5	7.96% REC LIMITED 15/JUN/2030	15-Jun-2030 (M)	NA	Annually	10 Lacs	NA	7.45%	10 Lacs Multiple (Limited Quantum)	AAA By IND,AAA By CRISIL,AAA By ICRA,AAA By CARE
6	PNB Housing Finance Ltd	28-Apr-26	NA	Semi-Annually on 30th September and 31st March	10 Lacs	NA	8.30%	10 Lacs Multiples	AA+
7	Mahindra & Mahindra Financial Services Ltd	06-Jun-26	NA	NA	1 Thousand	NA	8.10%	2 lac multiples	AAA
8	Tata Steel Limited	01-Mar-34	NA	1st March Annually	10 Lacs	NA	7.75%	10 Lac Multiples	AA+
9	HDB Financial Services Limited	NA	13-Jun-34	13 June Annaully	1 Crore	NA	NA	1 Cr multiples	ААА



WHITE LIST – FIXED DEPOSITS



	Annual rate of interest valid for deposits up to Rs.5 crore (w.e.f April 03,2024)									
Tenure in Months	Cumulative	Non-Cumulative								
Tenure in Months	Cultivative	Monthly	Quarterly	Half Yearly	Annual					
12 14	7.40%	7.16%	7.20%	7.27%	7.40%					
>15 23	7.50%	7.25%	7.30%	7.36%	7.50%					
24-35	7.80%	7.53%	7.58%	7.65%	7.80%					
36-60	8.10%	7.81%	7.87%	7.94%	8.10%					
42 (Special Tenor)	8.60%	8.28%	8.34%	8.42%	8.60%					

Minimum Amount (₹) 15,000

Upto 0.40% p.a. extra interest offered for senior citizens



We understand your world

		Applicable from 12th June, 2024				
REGULAR DEPOSITS (Fixed & Variable Rates)Deposits upto ₹2 crore (p.a.)						
Period	Annual Income Plan	**Senior Citizen Rates (per annum)				
1 year to < 15 months	6.60%	7.10%				
15 months to < 18 months	7.10%	7.60%				
18 months to < 21 months	7.25%	7.75%				
21 months to < 35 Months	7.00%	7.50%				
35 Months	7.15%	7.65%				
36 months 1 day < 55 months	7.00%	7.50%				
55 months	7.20%	7.70%				
55 months 1 day - 10 years	7.00%	7.50%				



WHITE LIST – MUTUAL FUNDS (EQUITY)

Sr. No.	Scheme Name	Fund Category	Fund Manager	AUM	Rating	3-M	1-Y	3-Y	5-Y	Alpha	Treynor Ratio	Sharpe Ratio	Beta
1	Mirae Asset Midcap Fund	Mid Cap	Ankit Jain	15,353	***	16.68%	51.19%	24.91%	-	-1.3	0.17	1.02	0.85
2	HDFC Mid-Cap Opportunities Fund	Mid Cap	Chirag Setalvad	65,394	****	15.25%	53.71%	30.38%	27.72%	2.89	0.21	1.31	0.89
3	HDFC Index Fund Nifty 50 Plan	Index	Arun Agarwal	14,219	***	8.94%	28.82%	15.63%	15.99%	-0.4	0.07	0.54	0.99
4	HDFC NIFTY Next 50 Index Fund	Index	Arun Agarwal	970	Unrated	18.89%	65.38%	-	ı	-3.6	0.11	0.73	1.06
5	SBI Small Cap Fund	Small Cap	R. Srinivasan	28,375	**	19.41%	44.69%	25.61%	29.27%	2.29	0.21	1.12	0.68
6	HDFC Balanced Advantage Fund	Hybrid	Gopal Agrawal	86,471	****	9.98%	42.94%	24.72%	19.61%	9.72	0.12	1.45	1.21
7	HDFC Multi Cap Fund	Multi Cap	Gopal Agarwal	13,815	Unrated	17.11%	52.75%	-	1	3.17	0.17	1.18	0.96
8	HDFC Dividend Yield Fund	Equity	Gopal Agarwal	5,144	Unrated	13.36%	50.75%	27.86%	ı	6.58	0.18	1.27	0.93
9	Nippon India Multi Cap Fund	Multi Cap	Ashutosh Bhargava	31,963	****	18.47%	55.09%	32.72%	24.29%	8.28	0.22	1.49	0.95
10	Motilal Oswal Nasdaq 100 FOF	Global	Ashish Agarwal	4,672	Unrated	8.21%	36.48%	15.22%	25.11%	5.74	0.16	0.42	0.56



HDFC CHILDREN'S GIFT FUND





EQUITY LINKED SAVING SCHEME (ELSS)

Sr. No.	Scheme Name	Fund Category	Fund Manager	AUM	Rating	3-M	1-Y	3-Y	5-Y
1	HDFC ELSS Tax Saver Fund	ELSS	Roshi Jain	14,752	****	14.06%	50.51%	27.26%	20.34%
2	PPFAS ELSS Tax Saver Fund	ELSS	Raunak Onkar	3,454	***	8.49%	33.11%	21.47%	

Dt: ~30th June ,2024

PUBLIC PROVIDENT FUND (PPF)

Tenure	15 years (Can be renewed in blocks of 5 years)
Interest rate	7.10%
Investment Amount	Minimum Rs.500, Maximum Rs.1.5 lakh p.a.
Maturity Amount	Depends on the investment tenure

Dt: ~30th June ,2024



LIFE INSURANCE







HEALTH INSURANCE







PRINCIPAL PROTECTED STRUCTURED NOTES

Auto call Trigger - Large cap Income				
Tenor	24 Months			
Underlying	Tesla, MSFT, AAPL			
Coupon	12%			
Auto call Trigger	125%			
Redemption Amount	100%			

Growth Participation - Technology					
Tenor	24 Months				
Underlying	MSFT, AAPL, FB				
Cap Guarantee	75%				
Upside Participation	200%				
Strike Price	87.50%				

Growth Participation - Healthcare				
Tenor	24 Months			
Underlying	Merc, Novartis, Abbvie			
Cap Guarantee	90%			
Upside Participation	200%			
Strike Price	95%			

Real Estate Linked	
Tenor	24 Months
Underlying	Vangaurd Real,Simon Property
Barrier	80%
Upside Participation	180%
Minimum Redemption	200%



iShares U.S. Real Estate ETF



Vanguard Real Estate ETF



PRINCIPAL PROTECTED STRUCTURED NOTES

S&P 500 INDEX

UNLIMITED GROWTH WITH DOWNSIDE PROTECTION



S&P 500 INDEX PRINCIPAL PROTECTED NOTES'

KEY ADVANTAGES

Morgan Stanley

(Sample)

3 Year USD Worst of Phoenix Autocall Notes:

General Electric Company, Tesla Inc, Alphabet Inc and Moderna Inc.



Kotak NASDAQ 100 Fund of Fund



PGIM India Global Select Real Estate Securities FOF



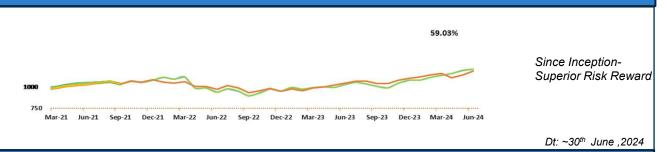
GLOBAL EQUITY ABSOLUTE RETURN (GEAR)

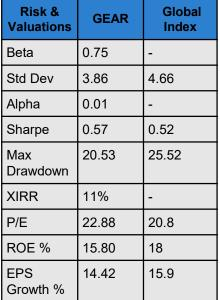
Investment Thesis

- ✓ GEAR is a geography agnostic, multi-asset portfolio which invests predominantly in global equity. It is focused on capturing global market investment opportunities in companies with undisputed leadership and attractive financial metrics at price points of downturn distress.
- ✓ GEAR is 30-35 holdings portfolio which follows a holistic process of stock screening using quantitative financial metrics combined with individual stock picking using fundamental analysis and timing using technical indicators.
- ✓ GEAR is an ideal 10+ years horizon wealth creation portfolio of companies which are in "good to great" "mid-to-mega" trajectory with 25 X 25 potential accumulated using technical, fundamental & quantitative methods.
- ✓ GEAR opportunistically buys Alternatives through ETFs and REITs to diversify across geographies, currencies and countries based on new world order opportunities.

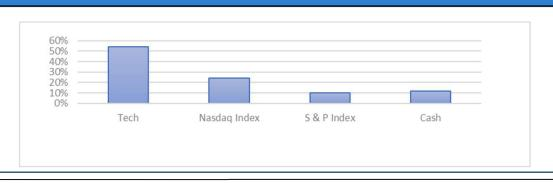
GEAR Portfolio No. Of Stocks 5 Market Cap Multi-cap Benchmark Global Index Sector Agnostic Region Global Cash/Others 12%

GEAR Cumulative Performance





	Sector	A 11	
	SACTOR	Λ III	acation.
GLAI	JECTOI		Jeaudii



Source: Interactive Brokers, Bloomberg, Reuters, Finviz.com, Nasdaq.com, S&P,

Morningstar, Global Index VT

Dt: ~30th June ,2024



INDIA EQUITY - GROWTH AT A REASONABLE PRICE (GARP)

Investment Thesis

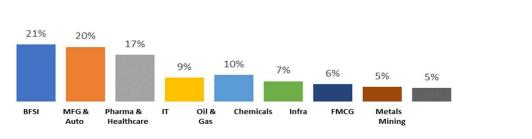
- ✓ From the lens of an International Investor, India is an emerging market with attractive demographics (educated, young, consuming population with infrastructure deficit) and GDP growth potential of 8-10% for the next 2 decades. There are several factors which prevent India from realizing its full-potential, nonetheless there are 40-50 consumer facing companies in India which reap rich dividends of having the right product for the right market at the right price, thus have a predictable secular growth rate of 20% for 10 years to come.
- ✓ GARP focuses on a 50 stock portfolio, which have been accumulated at a distress pricing. GARP is an ideal retirement oriented portfolio holding on high-quality, growth oriented companies bought at a reasonable price by taking advantage of market downturns. GARP endeavors to identify companies which are in good to great trajectory with 25 bagger potential over 25 years horizon using technical, fundamental & quantitative methods.

GARP Portfolio Allocation



Dt: ~30th June ,2024

GARP Sector Allocation



Dt: ~30th June ,2024

{GARP} Portfolio			
No of Stocks	~ 62		
Market Cap:	Multi- Cap		
Benchmark:	Nifty 500		
Sector:	Agnostic		
Region:	India		
Cash / Other:	0%		

Risk & Return	GARP	NIFTY 500
Beta	0.89	1.00
Std Dev	32.29	18.71
Alpha	-1.36	ı
Sharpe	0.85	-
XIRR	15.41	19.80

Value	GARP	NIFTY 500
P/E	42.70	26.23
Avg 3yr ROE	21	-
EPS Growth	11.6%	-

Source: NSE, Bloomberg, Reuters, Screener.in, as of 30th Jun,2024



UAE EQUITY INVESTMENTS



(An Undiscovered Asset Class)

There is nothing more powerful than an Idea whose time has come

Economic & Market Snapshot:

- ✓ GDP of AED 415 Bn (~ USD 115 Bn) with per capita GDP of ~\$50K
- ✓ Population of 10 MM with projected Real GDP growth rates of 3.5% for 2023
- ✓ Surplus Economy with Zero Govt Debt & Sovereign Wealth Funds (SWF) assets
- ✓ Market Cap to GDP ratio at 130% reflecting a fairly mature and inclusive economy market co-relation

Stock Opportunities in Focus:

Sr No.	Stock Name	Price	P/E	P/B	Div %	Investment Thesis
1	Emaar	8.2	6.37	0.90	6.08%	Largest Real Estate Developer in DXB with 70% SoM
2	ADNOC Distribution	3.47	16.60	15.84	5.93%	Largest Gas Station Distribution Co in UAE
3	ADNIC	6.1	8.64	1.25	7.38%	Largest Insurance Player in UAE
4	DEWA	2.32	15.06	1.33	5.34%	Monopoly Dubai Electricity and Water Supplier
5	FAB	12.56	8.72	1.15	5.65%	Largest Banking & FinServ Co in UAE

United Arab Emirates (U.A.E) confederation of 7 Emirates - Abu Dhabi, Dubai, Sharjah, Ajman, RAK, UAQ

Dt: ~30th June ,2024



CONTACT US:

'wealth@falconstarinvestments.com' India: +91-90236-61660

'www.falconstarinvestments.com'

Date: 1st July ,2024 Overseas: +971-55-8796-185

THANK YOU

DISCLAIMER

This presentation has been prepared solely for discussion purposes and does not constitute an offer, an invitation or a recommendation to enter into any transaction and does not constitute investment advice. Terms and conditions herein are indicative and subject to change and / or negotiation between us. These materials do not constitute an offer for sale of securities anywhere in the world or a solicitation of any such offer. Full details of the final terms and conditions of these instruments will be contained in a prospectus or other offering document. This presentation and the information contained herein may only be distributed and published in jurisdictions in which such distribution and publication is permitted. You may not distribute this document, in whole or part, without our prior, express written permission.

Further, any projections of potential risk or return are illustrative and should not be taken as limitations of the maximum possible gain or loss. The information contained herein is not intended to be an exhaustive discussion of the strategies or concepts mentioned herein or tax or legal advice. Opinions expressed herein are not intended to be a forecast of future events, a guarantee of future events or investment advice, and are subject to change based on market and other conditions. In any case, past performance is not a guarantee of future results, and future events may not meet our expectations due to variety of economic, market and other factors.

Falconstar Investments provides services to Professional Clients only. Therefore, all communications are targeted at Professional Clients only. Persons other than Professional Clients, such as Retail Clients must consult their Financial Advisor & not act upon or rely upon the content of this communication.